Hacettepe J. Biol. & Chem., 2007, 35 (3), 195-202

Fe³⁺-Imprinted Polymeric Systems

Ebru Birlik Özkütük^{1*} and Muharrem Karabörk²

¹Osmangazi University, Department of Chemistry, Eskişehir, Turkey ²Sutcu Imam University, Department of Chemistry, Kahramanmaraş, Turkey

Abstract

The ion-imprinting is a technique which is prepared using metal ions and binding with high crosslinking for the preparation of adsorbents for the separation of metal ions. Ion-imprinted materials are easy to prepare, stable, inexpensive and capable of molecular recognition. The aim of this study is to prepare an ion-imprinted polymer, which can be used for the selective removal of Fe³⁺ ions. Chitosan-succinate was chosen as the complexing monomer, Fe³⁺ as template and epichlorohydrin was chosen as crosslinking agent. In the first step, chitosan was modified with succinic anhydrides and complex formation occured between carboxylic acid functional groups and Fe³⁺ ions. Secondly, Fe³⁺ chitosan-succinate polymer was crosslinked with epichlorohydrin. After that, the template (Fe³⁺ ions) was removed using 0.1 M HCl solution and the Fe³⁺-imprinted polymer was used in the adsorption-desorption process. Molecular cavity for the Fe³⁺ ion was obtained in the Fe³⁺-imprinted polymer. The maximum adsorption capacity has found to be 78.2 mg/g. Adsorption equilibrium was achieved in about 60 min. The relative selectivity coefficients of imprinted polymers for Fe³⁺/Al³⁺ and Fe³⁺/Mn²⁺ were 5.13 and 4.0 times greater than non-imprinted matrix, respectively. It should be noted that the Fe³⁺-imprinted polymer could be used many times without decreasing the adsorption capacity significantly.

Key Words: Ion-imprinting, Fe³⁺, chitosan, ICP-AES, molecular recognition

INTRODUCTION

Molecular imprinting is a technique for preparing polymeric materials that are capable of high molecular recognition. In molecular imprinting, a molecular "memory" is imprinted on the polymer. Molecular imprinting polymers (MIPs) are capable of recognizing and binding the desired molecular target with a high affinity and selectivity [1]. Because of the highly crosslinked polymeric nature of MIP materials, they are intrinsically stable and robust. Moreover, MIP materials are low cost to produce and can be stored in a dry state at room temperature for long periods of time [2]. Ion-imprinted polymers

ESOGU Fen - Ed. Fak, Kimya Bölümü, Eskişehir

Tel: +90 222 239 37 50 Fax: +90 222 239 35 78 E-mail: ebirlik@ogu.edu.tr (IIPs) are similar to MIPs, but they can recognize metal ions after imprinting and retain all the virtues of MIPs [3,6]. IIPs have outstanding advantages such as predetermined selectivity in addition to being simple and convenient to prepare. A particularly promising application of IIPs is the solidphase extractive preconcentration of analytes present in low concentration or the separation from other coexisting ions or complex matrix. Thus, ionimprinted polymers for solid-phase extraction is a fast developing area for the application of ion imprinting technology [7]. One of the first ionic template effects in the synthesis of chelating polymers was reported by Nishide and Tsuchida [8] in the mid-1970s. Recently, Takagi and co-workers [9] introduced a novel imprinting technique called surface template polymerization. Surface molecular imprinting is one of the important types of molecular

^{*} Correspondence to: Ebru Birlik Özkütük

imprinting. Surface molecularly imprinted polymer not only possesses high selectivity but also avoids problems with mass transfer [10].

For metal ions, molecular imprinting can be interpreted as ionic imprinting exactly. So far there are a lot of metal ions, imprinted polymers have been prepared, including Pb²⁺. [11], Ni²⁺ [12-13], Pd²⁺ [14], Dy³⁺ [15], UO²⁺ [16], Cd²⁺ [17], Th⁴⁺ [18] Ca²⁺ [19] and Mg²⁺ [20] imprinted polymers. However, few people developed procedure to research Fe³⁺. In this study, a new Fe³⁺-imprinted amino functionalized silica gel sorbent was synthesized by combining a surface molecular imprinting technique for selective extraction or preconcentration of Fe³⁺. In this study, the Fe³⁺imprinted polymer was prepared and it was used for the selective binding of Fe³⁺ ion from complex matrices. Chitosan-succinate was synthesized as the metal complexing monomer, with the goal of preparing a solid-phase that has the high selectivity for Fe³⁺. Chitosan-succinate was reacted with Fe³⁺ ions and then was crosslinked with epichlorohydrin. After removal of Fe³⁺ ions, Fe³⁺- imprinted polymer was used for the binding of iron from complex matrices. Fe³⁺ binding from complex matrices containing different amounts of metal ions, and selectivity studies of iron versus other interfering metal ions mixture, Al3+ and Mn2+, were reported here.

EXPERIMENTAL

Materials

Chitosan, succinic anhydride and epichlorohydrin were supplied from Aldrich Chemical (USA). All other chemicals were analytical reagent grade and purchased from Merck (Darmstadt, Germany).

Intrumentation

ICP-AES was used for the determination of iron and other metals which are studied. Jenway 3100 pHmeter was used to measure pH values.

Preparation of chitosan succinate

Chitosan-succinate was synthesized according to the procedure reported in the Aiedeh and Taha's work [21]. Chitosan (1.00 g, corresponding to approximately 6.20 mmols glucoseamine) was dissolved in the acetic acid aqueous solution (1%, 100 mL) at ambient temperature, and a solution of the succinic anhydride (6.25 mmol) in pyridine (5 mL) was added dropwise with vigorous stirring. The reaction pH was maintained at 7.0 by the dropwise addition of NaOH solution (1.0 M). NaOH addition was continued till the pH was stabilized. After 40 min the reaction was terminated by the addition of NaCI aqueous solution (20%, 200 mL). The resulting precipitate was filtered, washed with acetone and diethyl ether, and desiccated to give chitosan succinate conjugates.

The IR spectra of the chitosan-succinate showed amide carbonyl band at 1650 cm⁻¹, carboxylic carbonyl band at the 1735 cm⁻¹, indicating the formation of amide links with succinate [21].

Preparation of Fe³⁺- imprinted polymer

Chitosan succinate (1 g) was dissolved in the acetic acid (5%) and $Fe(NO_3)_3.9H_2O$ (2 g) was added slowly to this solution with continuous stirring at room temperature. The mixture solution was slowly dropped into 150 mL of 1 N aqueous sodium hydroxide for 1 h. The suspended solution was stirred at 200 recycle/min for 12 h. After filtering this reddish-brown suspended solution and drying in vacuum, the obtained Fe³⁺-complexed chitosan succinate was crosslinked by 5 mL of epichlorohydrin in 250 mL of the acetic acid (5%) under refluxing conditions in an oil bath (ca. 110°C) for 1 h. Then, 250 mL of 0.1 N aqueous sodium hydroxide solution was added to complete the crosslinking reaction. After vacuum filtration, the clearly orange product of crosslinked Fe³⁺-complexed chitosan succinate was washed with 1 N HNO₃ and deionized water several times. Clearly orange product was obtained, after the removing of Fe³⁺ ions from the Fe³⁺-complexed chitosan succinate using 1 N HNO₃.

The IR spectrum of the Fe³⁺-chitosan-succinate polymeric matrix shows principal complex absorption bands at around 1640 cm⁻¹ and 1565 cm⁻¹, in contrast, the IR spectrum of chitosan succinate shows a carboxyl band at 1735 cm⁻¹ and an amide band at 1650 cm⁻¹. Accordingly, one can conclude that both carboxyl and amide were shifted to lower frequencies upon complexation to iron, i.e. from 1650 cm⁻¹ to 1565 cm⁻¹ for amide carbonyls and from 1735 cm⁻¹ to 1640 cm⁻¹ for carboxyl groups.

Adsorption studies

Effects of the medium pH and the initial concentrations of Fe(NO₃)₃.9H₂O on the adsorption rate and capacity were used in batch adsorptionequilibrium experiments. The effect of pH on the adsorption rate of the Fe³⁺-imprinted polymer with Fe³⁺ ions was investigated in the pH range 2.0-4.0 at 25°C. The suspensions were brought to the desired pH by adding sodium hydroxide and nitric acid. The pH was maintained in a range of ± 0.1 U until equilibrium was attained. In all the experiments, polymer concentration was kept constant at 25 mg/25 mL. lons was treated with the Fe³⁺-imprinted polymer at room temperature, in the flask stirred magnetically at 600 rpm. The concentration of the ions in the aqueous phase after desired treatment periods was measured by using ICP-AES.

The effect of the initial ion concentration on the adsorption was examined as described above except that the concentration of Fe³⁺ ions in the adsorption medium was varied between 20 and 250 mg/L.

Competitive adsorptions of Al³⁺/Fe³⁺ and Mn²⁺/Fe³⁺ from their mixture were also investigated in a batch system. A solution (25 mL) containing 25 mg/L from each ions was treated with the Fe³⁺ imprinted polymer at a pH of 2.0 at room temperature, in the flask stirred magnetically at 600 rpm. After adsorption equilibrium, the concentration of ions in the remaining solution was measured by a ICP-AES.

The amount of adsorbed ions was obtained using the expression.

$$Q=[(C_{o}-C).V]/M$$
(1)

Q is the amount of ions adsorbed onto the unit amount of the polymer (mg/g); C_o and C are the concentrations of the ions in the initial solution and in the aqueous phase after adsorption, respectively (mg/L); V is the volume of the aqueous phase (mL); and M is the amount of polymer (g).

Desorption and reuse

Desorption of Fe³⁺ ions was performed using 1 N HNO₃. The Fe³⁺-imprinted chitosan succinate was placed in this desorption medium and stirred continuously (at a stirring rate of 600 rpm) for 2 h at room temperature. The final Fe³⁺ ions concentration in the desorption medium was measured by ICP-AES.

In order to investigate the reusability of the Fe³⁺imprinted polymers, adsorption-desorption cycle was repeated five times by using the same sorbent. Adsorption conditions were as follows: initial concentration of the metal ions: 20 ppm; amount of the imprinted polymers: 25 mg; volume of the adsorption medium: 25 mL; pH: 2.0 temperature: 25°C; and adsorption time: 60 min. The imprinted polymer was washed few times with 1 N HNO₃ solution and deionized water.

RESULT AND DISCUSSION

Adsorption capacity of Fe³⁺-imprinted polymer

Adsorption rate

Figure 1 shows adsorption rates Fe^{3+} ions onto the Fe^{3+} -imprinted polymer from the aqueous solutions containing 10 mg/L of Fe^{3+} ions at a constant pH of 2.0. Note that the ordinate values on this were calculated by using the expression given in eq. (1). As seen here, Fe^{3+} adsorption increase with the time during the first 60 min and then levels off as equilibrium is reached. This fast adsorption equilibrium is most probably due to high complexation and geometric shape affinity (or memory) between Fe^{3+} ions and Fe^{3+} cavities in the polymeric structure.

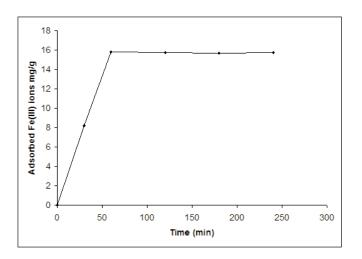


Figure 1. Adsorption rates of Fe^{3+} ions on the Fe^{3+} -imprinted polymer; pH, 2.0; T, 25°C.

Yavuz et al. was studied iron removal from human plasma using imprinted beads and reported 30 min as an equilibrium time [22].

Adsorption capacity

Figure 2 shows the dependence of the equilibrium concentration on the adsorbed amount of the Fe³⁺ onto the Fe³⁺-imprinted polymer. The adsorption values incrased with increasing concentration of Fe³⁺ ions, and a saturation value is achieved at iron ion concentration of 100 mg/L, which represents saturation of the active binding cavities on the Fe³⁺-imprinted polymer. Maximum adsorption capacity was 78.2 mg/g.

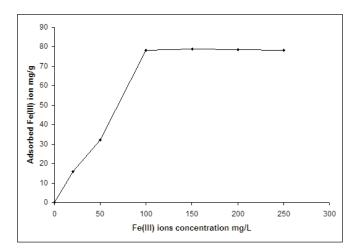
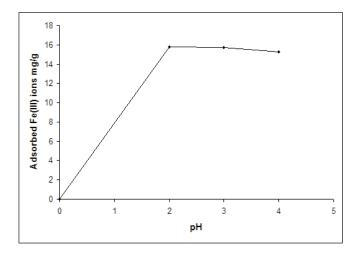


Figure 2. Adsorption capacity of Fe³⁺ ions on the Fe³⁺-imprinted polymers; pH, 2.0; T, 25°C.

Effects of pH on the adsorption of iron ions

It is well known that heavy metal ions adsorption both on nonspecific and specific sorbents is pH dependent [23-24]. In the absence of complexing agents, the hydrolysis and precipitation of the metal ions are affected by the concentration and form of soluble metal species. The effect of pH on the Fe³⁺ ions adsorption using Fe³⁺-imprinted polymer is shown in Figure 3. As seen in Figure 3, for Fe³⁺ imprinted polymer, the optimum pH for maximum Fe³⁺ binding capacity was found to be between pH 2-4. The Fe^{3+} -imprinted polymers exhibited affinity in acidic conditions (pH=2.0) and when the pH of the solution was over 4.0, a precipicate was deposited.





Selectivity Studies

Competitive adsorption of Mn²⁺/Fe³⁺ and Al³⁺/Fe³⁺ from their couple mixture was also investigated in a batch system. Mn²⁺ and Al³⁺ were choosen as competitive metal ions. Adsorption capacities of the Fe³⁺-imprinted and non-imprinted polymer for metal ions under competitive conditions (i.e. adsorption from solution containing 20 mg/L from each of Mn²⁺/Fe³⁺, Al³⁺/Fe³⁺, are given in Table 1. The Fe³⁺ adsorption capacity of the Fe³⁺-imprinted polymer was higher than that other ions. The compatitive adsorption capacity of the Fe³⁺-imprinted polymer for Fe³⁺ ions was also higher than non-imprinted polymer.

Table 1. Competitive adsorption of Fe³⁺ and anions on the Fe³⁺-imprinted and non-imprinted polymer.

Couple mixture (20 mg/L)		-imprir olyme		Non-imprinted polymer		
	Fe³⁺	Al ³⁺	Mn ²⁺	Fe³⁺	Al ³⁺	Mn ²⁺
Fe ³⁺ /Al ³⁺	17.50	10.80	-	12.90	12.18	-
Fe ³⁺ /Mn ²⁺	19.51	-	15.23	15.64	-	10.74

When they exist in the same medium, a competition will start for the same attachment sites. It can be concluded that the Fe³⁺ imprinted polymer show the following metal ion affinity order under competitive conditions: $Fe^{3+} > AI^{3+} > Mn^{2+}$. It should be noted that the imprinted polymer showed excellent selectivity for the target molecule (i.e. Fe^{3+} ions) due to molecular geometry.

Distribution and selectivity coefficient of Fe^{3+} with respect to, AI^{3+} and Mn^{2+} was calculated as explained below.

$$K_{D} = [C_{i} - C_{f} / C_{f}] \times V / m$$
 (2)

where K_D , C_i and C_f represent the distribution coefficient, initial and final solution concentrations, respectively. V is volume of the solution (mL) and m is mass of polymer (g). The selectivity coefficient for the binding of an ion in the presence of competitor species can be obtained from equilibrium data according to the Eqn.3;

$$k' = K_D (Fe^{3+}) / K_D (X)$$
 (3)

where k' is the selectivity coefficient which gives the comparison of the effect of imprinting on selectivity. A relative selectivity coefficient k (Eqn. 4) can be defined as [25];

$$k' = k_{\text{imprinted}} / k_{\text{control}}$$
(4)

The relative selectivity coefficient (κ') results from the comparison of the k values of the imprinted microbeads with non-imprinted microbeads allows an estimation of the effect of imprinting on selectivity. A comparison of the selectivity coefficient of Fe³⁺-imprinted polymers with the selectivity coefficient of non-imprinted polymers showed that the imprinted matrix for Mn²⁺/Fe³⁺ and Al³⁺/Fe³⁺ was 4 and 5.13 times greater than non-imprinted matrix, respectively (Table 3). This means that Fe³⁺ ions can

Table 2. The effect of imprinting on selectivity.

Polymer	Fe ³⁺ (mg/L)	Mn ²⁺ (mg/L)	K _D (Fe ³⁺)	K _D (Mn ²⁺)	k	k'
Non-imprinted	20	20	3590.31	1161.22	3.09	
Fe ³⁺ -imprinted	20	20	40382.16	3196.39	12.63	4
Polymer	Fe ³⁺ (mg/L)	Al³⁺ (mg/L)	K _D (Fe ³⁺)	K _D (Al ³⁺)	k	k'
Non-imprinted	20	20	1818.88	1557.87	1.16	
Fe ³⁺ -imprinted	20	20	7003.20	1174.62	5.96	5.13

be determined even the presence of Mn^{2+} and Al^{3+} interferences.

Desorption and Repeated Use

The regeneration of the adsorbent is likely to be a key factor in improving process economics. Desorption of the adsorbed Fe^{3+} ions from the imprinted polymer was also studied in a batch experimental set up. Various factors are probably involved in determining rates of Fe^{3+} desorption, such as the extent of hydration of the heavy metal ions and polymer microstructure. However, an important factor appears to be binding strength. The repeated use of Fe^{3+} -chitosan succinate polymer is shown in Figure 4. When HNO_3 is used as a desorption agent, the coordination sphere of chelated Fe^{3+} ions is distrupted and subsequently Fe^{3+} ions are released from the Fe^{3+} templates into desorption medium.

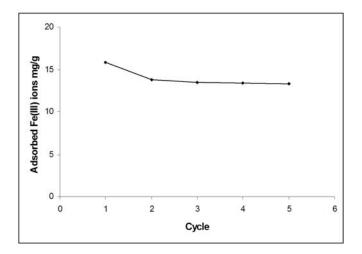


Figure 4. Adsorption-desorption cycle of Fe³⁺-imprinted polymer.

In order to show the reusability of the Fe³⁺-imprinted polymer, adsorption-desorption cycle was repeated 5 times by using the same imprinted polymer. The results showed that the Fe³⁺-imprinted affinity polymer can be used repeatedly without loosing the adsorption capacity significantly.

CONCLUSION

Molecular imprinting is a technology to create recognition sites in a macromolecular matrix using a molecular template. Molecularly imprinted materials have been demonstrated to posses a very high degree of selectivity towards targeted substance. In this study, we have prepared a novel molecular imprinted adsorbent to remove Fe³⁺ ions with high selectivity. The adsorption was relatively fast and time required to reach equilibrium conditions was about 60 min. The maximum adsorption capacity for Fe³⁺ ions was mg/g dry weight of polymer. This fast adsorption equilibrium is most probably due to high complexation and geometric affinity between Fe³⁺ ions and Fe³⁺ cavities in the polymer structure. The adsorption values increased with increasing concentration of Fe³⁺ ions, and a saturation value is achieved at ion concentration of 100 mg/L, which represents saturation of the active binding cavities on the Fe³⁺-imprinted chitosan succinate. The relative selectivity coefficient is an indicator to express an adsorption affinity of recognition sites to the imprinted Fe³⁺ ions. The results showed that the imprinted polymers for Fe³⁺/Al³⁺and Fe³⁺/Mn²⁺ were 5.13 and 4 times greater than non-imprinted matrix,

respectively. The Fe³⁺-imprinted polymer can be used many times without decreasing their adsorption capacity significantly.

REFERENCES

- Haupt, K., Molecularly imprinted polymers in analytical chemistry. Analyst, 126 (2001) 747.
- Haupt, K., Mosbach, K., Molecularly Imprinted Polymers and Their Use in Biomimetic Sensors Chem. Rev. 100 (2000) 2495.
- Nishide, H., Deguchi, J., Tsuchida, E. Selective Adsorption of Metal Ions On Crosslinked Poly(Vinylpyridine) Resin Prepared With A Metal Ion As A Template, Chem. Lett., 2 (1976) 169.
- Tsukaghoshi, K.,Yu, K.Y., Maeda, M., Takagi, M. Metal Ion-Selective Adsorbent Prepared by Surface-Imprinting Polymerization, Bull. Chem. Soc. Jpn., 66 (1993) 114.
- Garcia, R., Pinel, C., Madic, C., Lemaire, M. Ionic imprinting effect in gadolinium/lanthanum separation, Tetrahedron Lett., 39 (1998) 8651.
- Bae, S.Y., Southard, G.L., Murray, G.M. Molecularly imprinted ion exchange resin for purification, preconcentration and determination of UO₂²⁺ by spectrophotometry and plasma spectrometry, Anal. Chim. Acta, 397 (1999) 173.
- Daniel, S., Babu, P.E.J., Prasada Rao., T. Preconcentrative separation of palladium(II) using palladium(II) ion-imprinted polymer polymer formed with different quinoline derivatives and evaluation of binding parameters based on adsorption isotherm models, Talanta, 65 (2005) 441.
- Nishide, H., Tsuchida E., Selective adsorption of metal ions on poly(4-vinylpyridine) resins in which the ligand chain is immobilized by crosslinking, Makromol. Chem., 177 (1976) 2295.

- Yu, K.Y., Tsukaghosi, K., Maeda, M., Takagi, M. Metal Ion-Imprinted Microspheres Prepared by Reorganization of the Coordinating Groups on the Surface, Anal. Sci., 8 (1992) 701.
- Nicholls, I.A., Rosengren, J.P. Molecular imprinting of surfaces, Bioseparation, 10 (2002) 301.
- Zeng, X., Murray, G.M. Synthesis and Characterization of Site-Selective Ion-Exchange Resins Templated for Lead(II) Ion, Sep. Sci. Technol., 31 (1996) 2403.
- Ersöz, A., Say, R., Denizli, A. Ni²⁺ ion-imprinted solid-phase extraction and preconcentration in aqueous solutions by packed-bed columns, Anal. Chim. Acta., 502 (2004) 91.
- Panasyuk, T., Dallorto, V.C., Maraza, G., Elskaya A., Piletsky, S. Rezzano, I. Molecular Imprinted Polymers Prepared by Electropolymerization of Ni-(Protoporphyrin IX), Anal. Lett., 31(1998) 1809.
- Daniel, S., Gladis, J.M., Prasada Rao, T. Synthesis of imprinted polymer material with palladium ion nanopores and its analytical application, Anal. Chim. Acta., 488 (2003) 173.
- Biju, V.M., Gladis J.M., Prasada Rao, T. Ion imprinted polymer polymer: synthesis, characterization and dysprosium ion uptake properties suitable for analytical applications, Anal. Chim. Acta 478 (2003) 43-51.
- Metilda, P., Gladis, J.M., Prasada Rao T., Influence of binary/ternary complex of imprint ion on the preconcentration of uranium(VI) using ion imprinted polymer materials, Anal. Chim. Acta, 512 (2004) 63.
- Fang, G.Z., Tan, J., Yan, X.P., An Ion-Imprinted Functionalized Silica Gel Sorbent Prepared by a Surface Imprinting Technique Combined with a Sol-Gel Process for Selective Solid-Phase Extraction of Cadmium(II), Anal. Chem., 77 (2005) 1734.
- Buyuktiryaki, S., Say, R., Ersöz, A., Birlik, E., Denizli, A. Selective Preconcentration of Thorium in the Presence of UO₂²⁺, Ce³⁺ and La³⁺ using Th⁴⁺imprinted Polymer, Talanta, 67 (2005) 640.

- Rosatzin, T., Anderson, L.I., Simon, W., Mosbach,
 K. Preparation of Ca²⁺ selective sorbents by molecular imprinting using polymerisable ionophores, J. Chem. Soc. Perkin Trans., 28 (1991) 1261.
- Dhal, P.K., F Arnold, H. Template-mediated synthesis of metal-complexing polymers for molecular recognition, J. Am. Chem. Soc., 113 (1991) 7417.
- Aiedeh, K., Taha, M.O., Synthesis of chitosan succinate and chitosan phthalate and their evaluation as suggested matrices in orally administered colon-specific drug delivery systems, Arch. Pharm., 332 (1999) 103.

- Yavuz, H., Say, R., Denizli A., Iron removal from human plasma based on molecular recognition using imprinted beads, Materials Science and Engineering C, 25 (2005) 521.
- Denizli, A., Salih, B. and Pişkin, E. New sorbents for removal of heavy metal ions: diamine-glowdischarge treated poly hydroxyethylmethacrylate microspheres, J. Chromatogr. A, 773 (1997) 169.
- Denizli, A., Salih, B. and Pişkin, E. Alkali blue 6Battached poly(EGDMA-HEMA) microbeads for removal of heavy-metal ions, React. Functl. Polym., 29 (1996) 11.
- Dai S., Burleigh M.C., Shin Y., Morrdw C.C. and Barnes C.E., Angew. Chem. Int. Ed., 38 (1999) 1235.